

ffmnson (ynsh.

The heart of luxury. The soul of freedom.



JULY 4, 1776 Following the Revolutionary War, the Declaration of Independence was signed on July 4, 1776 in Philadelphia — dubbed "America's Birthplace." Here, many of our freedoms were realized. The Greater Philadelphia region is home to the Independenc Hall, as well as countryside Revolutionary War sites.



AMERICAN REVOLUTION 42S IS SHOWN IN MOON HAZE DECOR AND HIGH GLOSS CHESTNUT CABINETRY.

A REVOLUTION IN LUXURY

Featuring four intuitive floorplans, American Coach's most affordable Class A lineup will revolutionize your motor coach experience with unprecedented comfort. Front to back, intuitive details greet you, starting with the well-appointed cab and ending with the full-featured rear bath. In the living area, select model L-shaped sofas create

residential interiors, while the LG name sets the bar in entertainment. The galley itself revolutionizes cooking. Whip up meals on the flush-mount induction cooktop, or grab a quick bite complements of the Whirlpool stainless-steel convection microwave oven. And who doesn't love a standard dishwasher?



Combining extravagant textures and comfortable fabrics with innovative features and name brand appliances the American Revolution inspires and emboldens those looking for something more.





DECLARE YOUR FREEDOM

Fundamental change — it's the beating pulse of every revolution, paving unchartered roads for new ideas to be conceived. The American Revolution, the epitome of luxury redefined. Built on its own exclusive Liberty Chassis with a 450 HP Cummins engine, the American Revolution unlocks a world of freedom for those looking to step up into a Class A luxury motor coach. Surround yourself with gracious amenities and impeccable style when you set out to conquer the open road.










- 1 BACKSPLASH
- 2 COUNTERTOP
- 3 TILE
- 4 BEDSPREAD
- 5 BED ACCENT
- 6 SOFA
- 7 LIVING ACCENT
- 8 RESIDENTIAL CARPET



AMERICAN MADE

CUSTOM PAINT FOR THAT FINAL TOUCH

We take pride in every detail of our coaches, right down to the gleam of each paint package, which is why American Coach features its very own custom paint facility at its manufacturing location in Decatur, Indiana. Every coach makes its way through the 125,000-square-foot facility, visiting eight different downdraft paint booth stations to achieve American Coach's pristine look — an automotive full-body paint with sand and buff high-gloss finish.

AMERICAN REVOLUTION EXTERIORS

















STANDARDS AND OPTIONS

DRIVER CONVENIENCE

- -(2) 12V Power Outlets at Dash
- -110V Power Outlet at Dash
- 3-Point Seatbelts at Driver & Front Passenger Seats (w/Adjustable Shoulder Straps)
- -Anti-Lock Brake System (ABS)
- Automotive Wrap-Around Dash
- -Air Horns
- Auxiliary Start Circuit
- -Auxiliary Fog Lamps
- -Backlit Switches & Gauges
- -Battery Disconnect System
- -Color Rear & Side-Vision Cameras
- -Color Back-Up Monitor
- -Cruise Control
- -Denso® High-Output Auto A/C Heater Combo
- Driver Left-Console w/Lower Storage Bin
- Driver & Passenger LED Reading Lights
- -Dual-Dash Monitor Design
- Multiple Auxiliary 12-Volt Dash Receptacles
- Manual Driver/Passenger Roller Shades/Blinds

-12V LED Ceiling & Task Lighting

- Adjustable Shelves Throughout

-Complete PEX Plumbing System

- Crown Molding w/Decorative Corner Caps

- Deluxe Roller Bearing, Full-Extension

Drawer Guides & Transit-Ship Locks

- Fan-Tastic® Power Roof Vent w/Wall

- Hardwood Cabinet Doors/Drawers

- Hardwood Window Treatments

- Fully Concealed & Adjustable Cabinet

-Countertop Decorative Edge

-84" Interior Ceiling Height

-Central Vacuum System

Treatment

Door Hinges

- Heated Tile Floor

- Power Entry Step Cover GENERAL AMENITIES

- -Powered Windshield Privacy Blinds & Shades
- -Passenger Seat Power Footrest & Adjustable Arm
- Radio Switch Main/Auxiliary Power
- Remote/Heated Chrome Rear-View Mirrors w/Turn Signals & Sideview Cameras
- -Solid-Surface Entry-Step w/LED Accent Lights
- Smart Wheel w/ Tilt/Telescoping Steering Wheel
- -USB Charger

-LED Lighting

-Lined Cabinet Interior

Decorative Trim

- Manual Double Roller Shades

-Soft Touch Padded Ceiling w/

-Solid Wood Face Frame Cabinets

- Wall Switches (Includes Switches for

- Polished Porcelain Tile Floor

- Villa® Driver/Front Passenger Ultraleather™ Captain's Chairs w/ Reclining Back/Slide Controls/Power/ Heated/Adjustable Arms
- Windshield Wipers w/Wet Arm
- -Xite® Touch Screen Dash Radio w/ GPS Navigation & Sirius® (Subscription Required)

LIVING ARFA

- -50" LED HDTV Mid-Ship
- -Blu-ray DVD Player
- Electric Fireplace
- Front 32" LED HDTV in Front Overhead

- -TV Antenna
- -Sound Bar

GALLEY

- Adjustable Cabinet Shelves (Select Cabinets)
- Decorative Backsplash
- Dishwasher

BFDROOM

- Flush-Mount Electric 2-Burner Induction Cooktop
- Residential Refrigerator w/Icemaker In Door
- High-Rise Single-Level Gallev Faucet w/Sprayer

- Large, Double Stainless Steel Sinks
- Polished Solid-Surface Countertops & Sink Covers
- Pull-Out Counter Extension (Select Models)
- Whirlpool® 1.9 cu.ft. Convection Stainless Steel Microwave Oven w/ Built-in Range Hood & Lights

- Bedroom Entertainment Center

- w/32" LED HDTV
- Bedspread w/Decor Pillows
- King Exclusive Dream Easy Series Memory Foam Mattress 72" x 80"(42G)
- Hardwood Passage Doors w/Glass
- King Bed W/Memory Foam 72" x 80" (42D, 42Q, 42S)
- Lift-Up Bed w/Under-Bed Storage (42D, 42Q, 42S)

- Manual Roller Shade & Privacy Blind -Mirrored Wardrobe Doors
- Overhead Cabinetry Above Bed
- Polished Solid-Surface Counter & Nightstand Tops
- Rear Wardrobe w/Cedar Lining, Carpeted Floor & Wire Organizer
- Remote Generator Start Switch

- King Air Mattress 72" x 80" (N/A 42G)

FURNITURF

- Expandable L-Sofa Jackknife (42D/42S)
- Sofa w/Hide-A-Bed
- Hide-A-Bed Sofa w/Air Mattress (42D/42S)
- Villa® Residential Seat Styling

Optional

Optional

- Sofa Jackknife (42D, 42S)
- Expandable L-Sofa (42Q)
- Facing Dinette
- Desk w/Recliner (42Q)

Optional

- Winegard In Motion Satellite System
- -CSA Package (Canadian Specs)**
- King Dome Satellite System
- Roof Vent Rain Covers

Ceiling Lights & Vents)

BATHROOM

- A/C Venting
- Cabinet Toe Kicks
- Decorative Custom Tile Backsplash
- Hardwood Bath Door/Trims
- LED Light Over Sink
- Sentrel Shower Enclosure w/ Skylight

- Porcelain Macerator Flush Toilet
- Vanity w/Dual Solid-Surface Sinks & Make-Up Bench (42D)

-Integrated Latch Hardware in Pocket Doors

Switch (Multiple Locations)

PLUMBING/ELECTRICAL

- -120V/12V AC/DC Converter
- -2,800-Watt Pure Sine Wave Inverter
- -Aqua-Hot® 400 Heating System (House & Water)
- Auto Generator Start
- Demand Water Pump w/Filter
- Firefly Integrations Electronic Control
- -Gravity & Pressurized Fresh Water Fill
- -(3) Low Profile Roof-Mounted, High-Efficiency 15,000 Btu/h A/C & Bedroom Heat Pump

- -Holding Tank San-T-Flush™ System
- -Heated Water & Holding Tank Compartments
- -Inverter & Battery Monitor
- -Quiet Cool Ducted A/C
- -Water Pump Switch (Multiple Locations)
- -Waste Management Pump w/Power Water Hose Reel
- -Whole Coach Water Filtration System

SAFETY

- 3-Point Seat Belts at Driver & Passenger Seats
- Carbon Monoxide Detector/Alarm
- Central Electrical Panel
- Fire Extinguisher

- Energy Management System (EMS) w/Soft Start
- Multiple Seatbelt Locations
- Smoke Detector/Alarm
- Surge Guard Electrical System Protection

EXTERIOR

GENERAL AMENITIES

- 10.0 kW Onan® Quiet Diesel Generator w/Power Slide
- 1st Full Bay 36"/54" S/O Tray
- 20' Sewer Hose
- 2nd Full Bay 90" Slide Tray
- 3-Point Seat Belts at Driver & Passenger Seats
- (6) 6V/Deep-Cycle House Batteries
- Automatic Generator Start System
- Automotive Safety Glass
- Continuous One-Piece Compartment Bulb Seal
- Daytime Running Lights
- Electrical Outlets in Luggage Compartments
- LG 42" LED TV
- Fiberglass Front Quarter Panels
- Fiberglass Front/Rear Caps w/High Mounted Taillights
- Fiberglass Wheel Well Trims
- Front & Mid-Coach Docking Lights
- Full-Width Rear Rock Guard w/ Stainless Logo Panel
- High-Mounted Third Brake Light
- Insulated Aluminum Luggage Doors w/Single Paddle Metal Latches & Powercoat Steel Hinges
- Keyless Entry Remote

- LED Clearance Lights
- Lighted Luggage Compartments
- Molded Fiberglass Roof & Fenders
- Mud Flaps
- Park Cable Receptacle
- Pass-Through Storage
- Polished Aluminum Wheels (6: 22.5 x 8.25)
- Porch Light
- Power Entry Step
- Power Water Hose Reel
- Protective Front Mask
- Underhood Utility Light
- Side Docking Lamps
- Side Turn Signal Indicators
- Side rain signal maleato
- Solar Electric Panel
- Tire Valve Extenders
- Toilet Tank San-T-Flush™ System
- Touch Sensor Tank Monitoring System
- Utility Compartment w/Exterior Shower

Optional

- Custom Exterior Paint Color Request
- Two-Piece Aluminum Rear Ladder
- Underchassis Lighting
- Emergency Exit Door (N/A 42D)

AWNINGS/WINDOWS/DOORS

- Window Awning Pkg (Charcoal Tweed)
- Chrome Luggage Door Handles
- Doorside Patio Receptacle
- Easy Sweep Flooring at Entry Step
- Emergency Egress Window
- Entry Door w/Screen Door & Deadbolt Lock

- Frameless Flush Mount Windows
- Lighted Entry Assist Handle
- Power Roof Mounted Awning w/LED Light Strip & Wind Sensor

CONSTRUCTION

- -5-Layer Floor w/ 3" Foam Insulation
- 6-Layer Radius Roof w/up to 5" Foam Insulation
- Acoustic Absorption Material in Front, Rear & Engine Compartment
- Aluminum-Framed Wall, Roof & Floor Construction
- Full Fiberglass Front & Rear Caps
- Gel Coat Fiberglass Sidewalls w/No Wood Substrate
- Insulated Strut-Assisted Side-Hinged Luggage Doors
- Large One-Piece Bonded-in Windshield

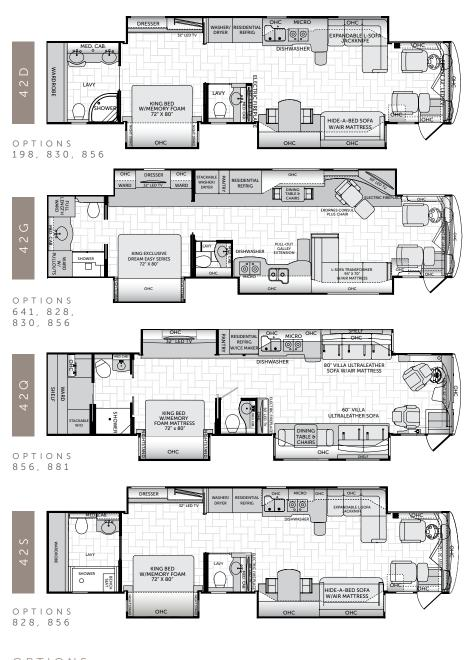
- Molded Fiberglass Radius Roof w/ Ducted A/C
- One-Piece Molded Fiberglass Roof w/Seamless Transition to Caps
- Premium Sand & Buff Full-Body Paint w/Fades
- Reinforced Interlocking Aluminum Connections at Roof, Sidewall & Floor
- Liberty Chassis
- Seamless Cap to Sidewall Transitions
- Vacu-bond® Sidewall, Roof, Floor & Rear Wall

LIBERTY® CHASSIS

- Automatic 4-Point (Hydraulic) Leveling System
- Automatic Traction Control
- Custom Tuned Sachs® Shocks (6)
- Dual High-Flow Fuel Fill w/Locking
 Doors
- Easy-Access Remote Filter Location
- Engine Block Heater (1000 Watt)
- Front Air Disc Brakes & Rear Drum Brakes
- Heavy-Duty E-Coated Steel Bidge
- V-Ride T20 20,000# Rear Air Suspension

- Protective Spray-On Undercoating
- Remote Air System Connection w/ Hose & Fittings
- Tag Axle w/Air Dump Control
- Two 1900 CCA Maintenance-Free Chassis Batteries
- UltraSteer B-Series Tag-Axle Suspension w/Passive Steering
- ZF® Independent Front Suspension w/60-Degree Steering Angle

FLOORPLANS




OPTIONS













OPT. 856 KING BED W/AIR 72" X 80"

WEIGHTS CHASSIS - LIBERTY®

MODEL	42D	42G	42Q	42S
GWVR (lbs) ¹	44,600	44,600	44,600	44,600
Front GAWR (lbs) ²	14,600	14,600	14,600	14,600
Rear GAWR (lbs) ²	20,000	20,000	20,000	20,000
Tag Axle GAWR (lbs) ²	10,000	10,000	10,000	10,000
GCWR (lbs) ²	59,600	59,600	59,600	59,600
Hitch Rating Weight (lbs) #	15,000	15,000	15,000	15,000
Tongue Weight (lbs) †	1,500	1,500	1,500	1,500
Fuel Capacity (gal)	150	150	150	150

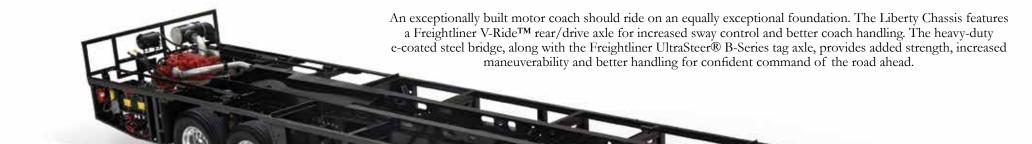
DIMENSIONS AND CAPACITIES

MODEL	42D	42G	42Q	42S
Wheelbase (inches)	302"	302"	302"	302"
Overall Length ⁴	42' - 11.5"	42' - 11.5"	42' - 11.5"	42' - 11.5"
Overall Height (with A/C) 5,6	12' 11"	12′ 11″	12' 11"	12' 11"
Overall Width (maximum) 5, 6	102"	102"	102"	102"
Interior Height (maximum)	84"	84"	84"	84"
Interior Width (maximum)	96"	96"	96"	96"
Fresh Water Holding Tank (gal)	100	100	100	100
Grey Water Holding Tank (gal)	60	60	60	60
Black Water Holding Tank (gal)	40	40	40	40

ENGINE CHASSIS - LIBERTY® 450

SPECIFICATIONS	
Model	Freightliner® XCM Series
Engine	Cummins® ISL9 with 2-Stage Engine Brake
Torque	1,250 lb-ft @ 1,400 RPM
Horsepower	450HP
Transmission	Allison® 3000 MH, 6-Speed w/Electronic Shifter
Alternator	170 Amp Leece-Neville
Front Tires	295 /80R 22.5 Michelin® Radial (2)
Rear Tires	295/80R 22.5 Michelin® Radial (6)

RIDING ON CONFIDENCE











- 1. THE INDUSTRY'S LARGEST STORAGE The Liberty Chassis design creates extreme pass-through basement storage space for taller compartments, easier access and loads of room. The American Revolution also features a one-key system for all storage and power door locks with key fob on select doors.
- 2. ZF DOUBLE WISHBONE INDEPENDENT FRONT SUSPENSION AND PREMIUM SACHS® SHOCKS — The front suspension features a 60-degree wheel cut for unmatched handling backed by the dependability of the ZF name, while custom-tuned Sachs shocks heighten comfort and increase safety.
- FREIGHTLINER ULTRASTEER B-SERIES The UltraSteer B-Series straight-beam axle and
 wide-track suspension arms provide increased lateral stiffness, offering complete control and precise
 maneuvering in all conditions.







- 4. V-RIDE™ SUSPENSION The V-Ride drive axle suspension features increased towing capacity, allowing you to carry more gear while providing a durable, comfortable ride.
- 5. BENDIX® DISC BRAKES Bendix front wheel air disc brakes deliver uniform stopping power and better steering control, while reducing brake fade and stopping noise.

2017

AMERICAN REVOLUTION

SERVICE BACKED BY AMERICAN PRIDE American Revolution is backed by American Coach's RV OWNERCARE warranty program, a limited one-year/15,000-mile coach warranty and three-year/45,000-mile structural warranty, whichever occurs first. And with each warranty comes a network of trustworthy dealers and regional technical centers ready to get you back on the road.

∕GROUP

American Coach is part of REV Recreation Group, a division of REV Group, Inc., a family of 26 industry-leading motor vehicle brands. At REV Group, we innovate, design and build products that connect and protect thousands of people every day—our trusted vehicles are engineered with the utmost rigor and precision to deliver the highest levels of performance, reliability, durability and safety.



IMPORTANT — PLEASE READ: Product information, photography and illustrations included in this publication were as accurate as possible at the time of printing. For further product information and changes, please visit our website at www.AmericanCoach.com or contact your local American Coach dealer. Prices, materials, design and specifications are subject to change without notice. All weights, fuel, liquid capacities and dimensions are approximate. American Coach has designed its recreational vehicles to provide a variety of uses for its customers. Each vehicle features optimal seating, sleeping, storage and fluid capacities. The user is responsible for selecting the proper combination of loads (i.e., occupants, equipment, fluids, cargo, etc.) to ensure that the vehicle's capacities are not exceeded.

DISCLAIMER

- 1. GVWR (Gross Vehicle Weight Rating) is the maximum permissible weight of this fully loaded motor home.

 The GVWR is equal
- to or greater than the sum of the (UVW) unloaded vehicle weight plus the (OCCC) occupant cargocarrying capacity.*
- 2. GAWR (Gross Axle Weight Rating) is the maximum permissible loaded weight a specific axle is designed to carry.
- 3. GCWR (Gross Combined Weight Rating) is the value specified by the motor home manufacturer as the maximum allowable loaded weight of this motor home with its towed vehicle. Towing and braking capacities may be different. Refer to American Coach and chassis manufacturer's manuals for complete information.
- 4. Length measured from front bumper to rear bumper (excludes accessories).
- 5. Excludes safety equipment and awnings.
- Motor homes feature a body width over 96" which will restrict your access to certain roads. Before
 purchasing, you should research any state and/or province road laws which may affect your usage.
 - N/A = Not Applicable
- † The chassis manufacturer recommends the installation of a supplemental brake control system to activate the brakes on the vehicle or trailer you are towing. Hitch receiver ratings expressed are maximum for the hitch receiver installed and may require the purchase of additional equipment that is dependant on the weight of the towed load. Consult with hitch receiver manufacturer for further information.
- †† The Minimum Towable Load of this vehicle is the available weight capacity, up to GCWR, when the coach is fully loaded to maximum GVWR. However, if the coach is loaded to something less than maximum GVWR, that extra available weight capacity can be added to your Towable Load. For example, if your coach is loaded to 1,000 lbs less than maximum GVWR, your Towable Load increases accordingly. Do not exceed the hitch rating weight, GVWR or GCWR.
- * UVW and OCCC are found on the label containing the federal certification tag in each RV.
- ** All 2017 REV Recreation Group motorhomes include a limited one-year/15,000-mile coach warranty and three-year/45,000-mile structural warranty, whichever occurs first, and is fully transferable for the first 12 months.
 - CONTACT: To locate a dealer near you, visit our website at www.AmericanCoach.com or call 1-800-322-8216. We can also be contacted at American Coach Customer Care, P.O. Box 31, Decatur, IN 46733.

